# DAMYSUS: Streamlined BFT Consensus Leveraging Trusted Components

Jérémie Decouchant\* j.decouchant@tudelft.nl TU Delft David Kozhaya\* david.kozhaya@ch.abb.com ABB Research Vincent Rahli\* vincent.rahli@gmail.com University of Birmingham Jiangshan Yu\* J.Yu.Research@gmail.com Monash University

#### **Abstract**

Recently, streamlined Byzantine Fault Tolerant (BFT) consensus protocols, such as HotStuff, have been proposed as a means to circumvent the inefficient view-changes of traditional BFT protocols, such as PBFT. Several works have detailed trusted components, and BFT protocols that leverage them to tolerate a minority of faulty nodes and use a reduced number of communication rounds. Inspired by these works we identify two basic trusted services, respectively called the Checker and Accumulator services, which can be leveraged by streamlined protocols. Based on these services, we design Damysus, a streamlined protocol that improves upon Hot-Stuff's resilience and uses less communication rounds. In addition, we show how the Checker and Accumulator services can be adapted to develop Chained-Damysus, a chained version of Damysus where operations are pipelined for efficiency. We prove the correctness of Damysus and Chained-Damysus, and evaluate their performance showcasing their superiority compared to previous protocols.

# $\textit{CCS Concepts:} \bullet \textbf{Theory of computation} \rightarrow \textbf{Distributed}$ algorithms.

Keywords: Fault tolerance, Consensus, Trusted component.

#### **ACM Reference Format:**

Jérémie Decouchant, David Kozhaya, Vincent Rahli, and Jiangshan Yu. 2022. DAMYSUS: Streamlined BFT Consensus Leveraging Trusted Components. In *Seventeenth European Conference on Computer Systems (EuroSys '22), April 5–8, 2022, RENNES, France.* ACM, New York, NY, USA, 16 pages. https://doi.org/10.1145/3492321. 3519568

#### 1 Introduction

Consensus is a crucial building block of many distributed systems including state machine replication and blockchains.

Permission to make digital or hard copies of part or all of this work for personal or classroom use is granted without fee provided that copies are not made or distributed for profit or commercial advantage and that copies bear this notice and the full citation on the first page. Copyrights for third-party components of this work must be honored. For all other uses, contact the owner/author(s).

EuroSys '22, April 5–8, 2022, RENNES, France © 2022 Copyright held by the owner/author(s). ACM ISBN 978-1-4503-9162-7/22/04. https://doi.org/10.1145/3492321.3519568 Such systems comprise multiple software and hardware components that are bound to eventually fail, potentially causing system malfunction or unavailability. To this end, a distributed system relies on a consensus protocol to agree on actions critical to the system's correct operation.

In particular, Byzantine Fault Tolerant (BFT) consensus protocols allow systems to withstand arbitrary failures [1, 2, 3]. However, being able to tolerate arbitrary (Byzantine) component failures, induces a non-negligible system overhead, namely in the required number of nodes that should be present in the system as well as the communication complexity. For example, traditional BFT protocols, such as PBFT [4], typically require 3f+1 nodes to tolerate up to f Byzantine faulty nodes. Moreover, albeit being efficient in the normal case, i.e., when the current leader is correct, traditional BFT protocols use complex "view-change" operations to replace possibly malicious (compromised) leaders and often require the nodes to "synchronize" and transfer their states.

In order to circumvent such complex view changes, recent "streamlined" BFT protocols [5] such as PiLi [6], PaLa [7], Tendermint [8], HotStuff [9], and Streamlet [10] rotate the leader on each command. Instead of performing a state transfer when switching to another leader, they utilize a simpler locking mechanism combined with an additional communication phase (compared to PBFT-like protocols) to guarantee both safety and liveness. Hence, streamlined protocols are conceptually simpler. An advantage of such a leader rotation mechanism, used for example in [11, 12, 13, 14, 15], is that it can be fairer to clients by preventing a fixed leader from favoring some clients over others for an extended period of time. Another typical feature of streamlined protocols is their linear message complexity as opposed to the quadratic all-to-all communication of traditional solutions. Nevertheless, streamlined solutions still require at least 3f+1 nodes to tolerate f Byzantine nodes, and they introduce an additional communication phase that inflicts higher system latency.

For some applications being able to tolerate more than one-third of Byzantine faults is crucial [16]. Traditional BFT protocols have typically relied on *hybrid* solutions to reduce the number of nodes required to ensure system safety as well as to decrease system latency. Those solutions rely on secure elements that execute key functionalities in trusted execution environments such as inside Intel SGX enclaves [17]. For

1

<sup>\*</sup>Corresponding Authors

<sup>&</sup>lt;sup>1</sup>A streamlined protocol follows a unified propose-vote paradigm, and integrates view-changes in the normal case operation via a rotating leader [5].

example, MinBFT [18] relies on a trusted message counter to increase the resilience of PBFT, permitting a system of size N to tolerate  $\lfloor \frac{N-1}{2} \rfloor$  faulty nodes while simultaneously reducing the number of communication rounds in normal case operations from 3 in PBFT to 2 in MinBFT.

While hybrid solutions have been largely explored in the context of traditional BFT protocols focusing on minimizing the functionalities dedicated to trusted components, they have not yet been explored to the same extent in the context of streamlined protocols. To this end, this paper investigates the design of hybrid streamlined solutions focusing on HotStuff-like protocols. Interestingly, we show that the previous way of using trusted message counters (simplest known trusted components used in traditional BFT protocols) [18, 19, 20] is not sufficient for simultaneously making HotStuff-like protocols more resilient and faster (see §4).

Still adhering to a minimalist approach when designing trusted components, we introduce two simple trusted services called CHECKER and ACCUMULATOR, which contribute respectively to increasing a streamlined protocol's resilience and to decreasing its latency. Roughly speaking, our CHECKER service helps ensure that nodes cannot vote for conflicting blocks, or lie about the blocks they have already voted for, while our ACCUMULATOR service guarantees that leaders can only propose blocks that are consistent with previous votes. We then present Damysus,  $^2$  a streamlined protocol, based on basic HotStuff, which makes use of the CHECKER and ACCUMULATOR services. Damysus requires 2f+1 nodes to tolerate f Byzantine failures and can terminate in 2 communication phases as opposed to 3 in basic HotStuff.

In this sense, Damysus simultaneously tolerates a minority of Byzantine nodes and reduces the number of communication phases to its known minimum. The introduced trusted services are simple and do not require changes to HotStuff's overall behavior, preserving linear view change and optimistic responsiveness [9] where nodes reach consensus at the pace of the actual (vs. maximum) network delay.

We also generalize our results showcasing how we can seamlessly transfer Damysus to Chained-Damysus using the exact same trusted services to also support a *chained* version of HotStuff, where operations are pipelined so that multiple blocks are concurrently processed.

In short, our contribution can be summarized as follows.

- 1. We introduce two simple trusted services, which when applied to HotStuff (without changing its overall behavior), result in Damysus, a streamlined consensus protocol with improved resilience and latency. Damysus requires 2f+1 nodes and terminates in 2 phases.
- 2. We also introduce Chained-Damysus, a chained version of Damysus for higher throughput.
- 3. We provide theoretical proofs that all protocols are safe and live.

4. We show the performance superiority of our protocols compared to baseline HotStuff-like protocols. For example, using 256B payload messages, Damysus has an average throughput increase of 87.5% and an average latency decrease of 45% compared to basic HotStuff. Chained-Damysus has a throughput increase of 50.5% and latency decrease of 32.1% compared to chained HotStuff.

The rest of this paper is organized as follows. §2 reviews the related work. §3 provides background on HotStuff. §4 presents the functionality of our CHECKER and ACCUMULATOR trusted services. §5 describes our system model. §6 introduces Damysus and gives the intuition behind its design principles. §7 presents Chained-Damysus. §8 provides a performance evaluation. §9 concludes this paper.

#### 2 Related Work

We summarize our analysis of the related work in Table 1 and elaborate further in the following<sup>3</sup>.

Hybrid BFT protocols, which leverage the use of trusted hardware components to reinforce different aspects of BFT protocols, ranging from reconfiguration [23, 24, 25] and proactive recovery [26] to the fault-tolerance and performance [27, 28, 18, 19, 20, 29], have been studied in the context of leader-based BFT protocols. While few studies have also been focusing on homogeneous or hybrid leaderless BFT protocols [30, 31, 32, 33], the focus of this section is on leader-based hybrid BFT protocols that aim at improving fault-tolerance and/or performance.

Previous literature explored techniques such as trusted logs [34, 35, 36], attested append-only memory (A2M) [27], and trusted incrementer (TrInc) [28] where multiple trusted monotonic counters are used to prevent equivocation and tolerate more faults. Later, MinBFT [18] presented an approach that provides the same properties using a single trusted monotonic counter while additionally reducing the number of phases in PBFT from 3 to 2 in the normal case operation. CheapBFT [19], as well as its generalization ReBFT [37], further improved this result by enabling the system to "optimistically" operate with as little as f+1 active replicas, while f other replicas stay passive during the normal case operation. Hybster [20] also explored the possibility to parallelize instances with TrIncX, a TrInc-like trusted monotonic counter. FastBFT [21] is similar to CheapBFT in the sense that it is both optimistic (making use of f+1 active nodes in the normal case operation) and relies on a trusted monotonic counter. In addition, FastBFT relies on a TEE-based secret sharing mechanism, which compounded with trusted monotonic counters, allows reducing the message complexity of the protocol. Recently, TBFT [29] was proposed to improve performance by requiring backups to communicate

<sup>&</sup>lt;sup>2</sup>Damysus was the fastest of all the Giants in the Greek mythology.

<sup>&</sup>lt;sup>3</sup>Communication steps exclude interactions with clients, which are common to all protocols: clients send requests to replicas, and replicas send replies to clients.

**Table 1.** Comparative analysis of Damysus and Chained-Damysus with the related work. View-change communication steps are indicated between parentheses when applicable. Message counts include self-messages.

	# replicas	Commun.	#Msgs normal case	#Msgs view	Optimistic	Trusted component & Storage complex-
		steps		change	exec.?	ity
PBFT [4]	3f+1	3 (+2)	18f <sup>2</sup> +15f+3	$9f^2 + 6f + 1$	No	-
FastBFT [21]	f+1 act. & $f$ pass.	5 (+3)	6 <i>f</i> +5	$8f^2 + 8f + 2$	Yes	Secret generation - Constant
MinBFT [18]	2f + 1	2 (+3)	$4f^2+6f+2$	$8f^2 + 6f + 1$	No	Trusted counter - Constant
CheapBFT [19]	f+1 act. & $f$ pass.	3 (+3)	$2f^2+4f+2$	$8f^2 + 6f + 1$	Yes	Trusted counter - Constant
HotStuff [9]	3f + 1	8	24f+8	-	No	-
HotStuff-M [22]	2f + 1	11	(24+9d)f+(8+3d)	-	No	Append-only logs - Linear with # msgs
Damysus	2f + 1	6	12f + 6	-	No	Checker & Accumulator - Constant
Chained-Damysus	2f + 1	6	12f + 6	-	No	Checker & Accumulator - Constant

only with the leader (with complexity O(N) as in HotStuff) rather than an all-to-all communication pattern (with complexity  $O(N^2)$  as in PBFT). In addition to relying on trusted monotonic counters, TBFT uses a trusted message sharing mechanism to generate quorum certificates representing messages collected from f+1 replicas.

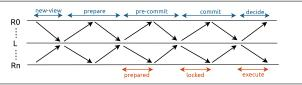
In the context of streamlined BFT protocols, hybrid solutions were first mentioned for LibraBFT [38], a protocol built on HotStuff, to possibly reduce the attack surface. Fast-HotStuff [39] is a version of HotStuff with one less communication phase, which does not rely on trusted components. Instead, leaders send proofs that the blocks they extend are the highest received blocks. This requires larger messages (containing an aggregated vector of 2f+1 quorum certificates) but improves latency and prevents from creating forks.

Later, HotStuff-M and VABA-M [22] proposed the use of trusted components in the form of trusted logs to improve fault tolerance without worsening the communication complexity of the underlying BFT protocol: one trusted log is used for each protocol phase with an additional log for tracking views. This approach also requires changes to the underlying BFT protocol: the protocol would need to use and maintain expander graphs to diffuse messages. Such graphs introduce more network traffic, extra storage overhead and their impact on throughput/latency remains open.

A related approach consists in transforming crash fault tolerant protocols to BFT ones using trusted components, such as [40], which essentially works by running all state machines inside a trusted environment, leading to large enclaves; and [41], which relies on smaller trusted components, that however need to sign the entire history of sent and received messages, leading to large messages.

Simultaneously achieving improved communication complexity with optimal resilience of streamlined BFT protocols remains an open challenge. This drives us to propose the first hybrid streamlined BFT system, which tolerates a minority of Byzantine faults while reducing the number of communication phases to improve the latency and throughput of the underlying algorithm. In addition, unlike HotStuff-M, our approach does not change the overall behavior of the underlying protocol, retaining its conceptual simplicity and

Figure 1 Communication phases in HotStuff.



does not introduce extra network traffic in any phase. It also arguably requires minimal storage (including only a counter representing the current view/phase and some information regarding the locally prepared and locked blocks).

#### 3 HotStuff in a Nutshell

HotStuff [9] is a BFT protocol whose communication complexity grows linearly with the total number N of nodes, making it remarkably efficient. HotStuff requires  $N \ge 3f + 1$  nodes to tolerate f Byzantine faults. Nodes build a chain of blocks by voting for extensions, which are proposed by the leaders of *views* (successive rounds).

HotStuff comes in two versions: (1) *Basic* HotStuff, where nodes vote on a single block per view, and (2) *chained* (or *pipelined*) HotStuff that allows pipelined votes to simultaneous progress on several blocks per view.

**Communication phases** To execute a block, HotStuff employs several *phases* per view v, which Fig. 1 illustrates. In that figure, time progresses from left to right, and L is the leader of the view v among the nodes  $R_0, \ldots, R_n$ . HotStuff is referred to as a 3-phase protocol, as it has 3 *core* phases: prepare, pre-commit, and commit to agree on blocks, complemented by 2 additional half phases: new-view to submit latest prepared blocks, and decide to execute blocks once it has be judged safe to do so.

- (1) In the **new-view** phase<sup>4</sup> each node sends its latest prepared block and view number to the leader;
- (2) In the **prepare** phase, after having received 2f+1 pairs of a block and a view number, the leader creates a new block by extending the block with the largest view number among

<sup>&</sup>lt;sup>4</sup>HotStuff has a new-view phase, which is not explicitly referred to as such in [9]. For presentation purposes we group new-view messages in a new-view phase here.

all received pairs. The leader proposes a block by sending it to all other nodes who will vote for it if it is correct.

- (3) In the **pre-commit** phase, the leader gathers 2f+1 votes for its proposal and marks the proposed block as being *pre-pared* (marked in orange in Fig. 1). The collection of 2f+1 votes forms a quorum certificate indicating that the proposed block is prepared. The leader forwards this certificate to the other nodes, which mark the proposed block as being prepared after verifying the quorum certificate. Once a node has prepared a block, it votes for it in this phase.
- (4) In the **commit** phase, the leader gathers a quorum certificate on a prepared block, *locks* it (marked in orange in Fig. 1) and forwards the quorum certificate to the other nodes so that they lock the same block. Once a node has locked a block, it votes for it in this phase.
- (5) In the **decide** phase, the leader gathers a quorum certificate of 2f+1 votes on a locked block, *executes* that block (marked in orange in Fig. 1) and forwards the certificate to the other nodes so that they also execute the locked block.

Basic HotStuff uses a different leader in each view, and each view is in charge of proposing a single extension to the current blockchain.

**Locking scheme** A new-view message only contains the certificate of what a node believes to be the latest prepared block, rather than all certificates for all prepare messages since the last checkpoint as in traditional protocols such as PBFT [4] and BFT-SMaRt [42]. While this makes viewchanges more efficient in terms of communication complexity and message size, as explained in [9, §4.4], HotStuff requires a "locking" phase between the prepare and execution phase to guarantee safety and liveness, where blocks are locked only after they are prepared (for liveness) and before they are executed (for safety). In addition, as the messages sent to extend a block in the prepare phase do not prove the non-existence of a conflicting extension on the same block, it is possible that different subsets of nodes have prepared and locked conflicting extensions of the same block. In that case, only one of those extensions will be accepted (safety), and nodes that locked on a conflicting block have to be allowed to replace it (liveness). To achieve this, a node accepts a block proposed by a leader if it extends the latest block it locked (necessary for safety), or if it extends a block that was prepared at a view higher than the view of the latest block it locked (necessary for liveness)—the conjunction of those two predicates is referred to as the SAFENODE predicate [9].

Liveness HotStuff guarantees liveness after GST, the Global Stabilization Time (see §5). This is done through a mechanism that allows correct nodes to eventually be in the same view for long enough to make progress. This mechanism can, for example, be an exponential backoff mechanism where nodes set a timer when starting a new view; exponentially increase their timeout when a time out occurs; and cancel the timer and linearly decrease the timeout when views succeed. In addition, a rotating leader election scheme ensures that

there is a single leader per view, and that a correct leader is always eventually elected. HotStuff also guarantees responsiveness – after GST, with a correct leader, nodes make progress by waiting for N-f messages.

### 4 Using Trusted Components

#### 4.1 Traditional Use of Trusted Services

Previous efforts in the literature presented BFT protocols that increased the resilience of PBFT using increasingly simpler trust assumptions starting from tamperproof distributed components connected through dedicated channels separated from the payload network [16], moving to trusted append-only logs [27], and finally reaching the minimal trusted counters [28, 18]. In this sense, a reader might wonder whether the simplest established trusted components, i.e., a single trusted counter, can be used to increase the resilience of streamlined protocols. We answer this question by the negative in the following.

First let us recall how these simple trusted counters are used. On each client request the leader calls its trusted counter, which generates a unique number along with a signed certificate that proves that the number is assigned to that request. The other nodes go through a similar process when replying to a message from the leader. This way, all correct replicas can safely consider that all messages with a given identifier are identical. Modifying PBFT to allow each node to leverage a trusted counter increases the resilience of PBFT from  $\lfloor \frac{N-1}{3} \rfloor$ to  $\left| \frac{N-1}{2} \right|$ , where N is the total number of nodes, and reduces the number of phases from 3 to 2. This is achieved as newview messages contain view-change certificates that require even Byzantine nodes to include the history of messages they have prepared. However, contrary to PBFT, HotStuff does not need or use view-change certificates. It is up to the new leader to chose which prepared block to extend. This prepared block will have a certificate, but a Byzantine leader could produce an old certificate, and the backups would not have a way to verify whether the leader correctly picked the latest prepared block. A simple trusted message counter is therefore not sufficient to lower HotStuff's number of replicas from 3f+1 to 2f+1, i.e., to increase its resilience, let alone to reduce its number of phases.

Let us consider a version of HotStuff with 2f+1 replicas only and the same number of phases as basic HotStuff, where each node is augmented with a trusted message counter. We demonstrate the following non-safe scenario, where f=1, with nodes i, j, k. Therefore, votes from 2 nodes are enough to execute a block. Assume that node i is Byzantine. All nodes initialize their counters to 0. During the first view (view 0), helped by node i, node j executes some block b, which extends the genesis block. Assume that j is the leader of that first view. Therefore, i's counter is now equal to 4 because it has sent 4 messages (new-view, prepare, pre-commit, commit), while j's counter is now 5 because it has sent 5

messages (new-view, prepare, pre-commit, commit, decide). Assume that k is lagging behind and did not receive b. Its counter is still 0. Assume that node *i* is the leader of the next view (view 1). It receives new-view messages from nodes j and k, and only one of those messages is necessary. It will here use *k*'s vote. Node *i* might decide to extend the genesis block with some block b', which conflicts with block b, instead of extending b, which is unsafe. Nodes i and k might then execute b'. Node i's counter is then equal to 9 (i.e., 4 + the 5 new increments), while k's counter is now equal to 4. The problem is that the first 4 messages sent by i were sent to j (view 0's leader) and not to k. So k cannot be expected to receive those messages. Therefore, when it receives messages in view 1 from i, starting with a counter value of 4, then even though it has not received the messages with lower counter values (which were meant to j and not k), it should still act upon them. Node k will then not be able to detect that block b was locked and even executed in view 0. This is due to the message pattern used by such protocols. We solve this problem in our protocol by storing some information about prepared/locked blocks in trusted components, while the message pattern remains the same.

To this end, our approach relies on augmenting trusted counters with additional secure storage to guarantee liveness and safety, which later leads to our checker service. In order to increase the resilience, the additional secure storage would need to persist both prepared and locked blocks. The latter are needed as otherwise a Byzantine node could lead f correct but late nodes to lock and then further execute conflicting blocks. However, using only this simple yet additional storage is not enough to reduce the number of communication rounds but merely to increase resilience.

In order to also reduce the number of communication rounds (for better latency) a leader should certify that it has selected the block with the highest view from the new-view messages it has received. This functionality is captured by our accumulator service, which forces a leader to chose the latest prepared block among the received ones. This is valid with quorums of size f+1, as using the checker nodes are forced to relay the latest prepared block (as they store it). Interestingly, when using this accumulator function, the original suggested trusted counter with augmented storage (to store prepared and locked blocks) becomes slightly simpler: there is no need to store the locked blocks anymore, leading to our current checker.

Therefore, our approach relies on CHECKER and ACCUMULATOR as two local trusted components, which must be available at all nodes, to achieve respectively two goals: (1) increased Byzantine resilience, and (2) reduced latency. Each component is identified by a unique identifier stored with the component. Both components perform key operations, and produce *certificates* to guarantee that those operations have been performed. These certificates are signed messages, which are produced and verified using *private/public keys* 

stored within the services (§5 provides further details on signatures and §6 shows the certificates used by Damysus). Private keys need to be kept confidential to prevent hosts of trusted components from forging commitments.

#### 4.2 Our Checker and Accumulator Services

4.2.1 CHECKER. The CHECKER trusted service is used by Damysus for increased Byzantine resilience, allowing to tolerate more Byzantine nodes. In each execution of Damysus, all replicas interact with their local CHECKER. The intuition behind CHECKER is best conveyed through the two main purposes it serves: (1) it assigns to each message a unique identifier thanks to a monotonic counter, which is incremented each time a message is signed, to prevent nodes from equivocating; and (2) it stores information about relevant blocks, namely prepared and locked blocks, to guarantee that nodes cannot lie about the blocks they have last prepared and locked.

Thus, a Byzantine leader cannot send multiple valid proposals in a given view but rather only a single valid, since CHECKER maintains a monotonic counter whose value is equal to the view number and it stamps the proposal of a leader with the signed value of that monotonic counter. Also when prompted by the algorithm to report the last prepared/locked block, Byzantine node can no longer lie about that value, e.g., by reporting an old block, since CHECKER saves the values of the last prepared/locked block and a node is forced to get that value signed from CHECKER when reporting it to the rest of the network.

To this end, CHECKER maintains the following state, which needs to be securely stored in memory, and can only be modified by the service:

- a *monotonically increasing counter* keeping track of the current view and phase
- some information regarding the *latest prepared and locked blocks*. As explained in §6.3, for the purpose of Damysus, we store a view number and a hash value per prepared and locked block.

Furthermore, it provides the following interface:

- TEEprepare(block, certificate): this function takes a block b (we see below that blocks can often be replaced by their hash values) and a certificate, which includes a block b', and a proof that b' is the latest prepared block according to the node that generated the certificate. It then returns a new certificate that contains the current value of the monotonic counter, certifying that b is a safe (w.r.t. SAFENODE) proposal extending b', after which this counter is increased.
- TEEstore(*certificate*): this function takes a certificate that some block *b* extends some other block *b'* as generated by the CHECKER service, verifies it, stores *b* as

the latest prepared or locked block in the state, depending on the phase, and generates a new certificate that this operation has been executed.

• TEEsign(): this function generates a certificate for the stored latest prepared block.

**4.2.2 ACCUMULATOR.** The ACCUMULATOR trusted service is used by Damysus to reduce latency by reducing the number of communication phases. In each execution of Damysus, only the leader interacts with its ACCUMULATOR. Its goal is to certify that some block has the highest view among a given set of blocks. This is used in Damysus to ensure that a leader at anytime proposes the latest prepared block in the system (if it exists).

In a nutshell the intuition behind ACCUMULATOR is as follows: In a given view, a leader in streamlined protocols typically asks replicas for their latest prepared blocks. Upon receiving them the leader selects the block with the highest view and disseminates it back to the rest of the network. The purpose of ACCUMULATOR is to prevent a Byzantine leader from deviating, e.g., by not sending the prepared block with the actual highest view. ACCUMULATOR prevents this malicious act by processing itself the received messages and generating a signed response that contains the latest prepared block with the highest view. Hence replicas would only process valid responses produced by ACCUMULATOR.

Similar to CHECKER, ACCUMULATOR also generates certificates, however, the ones it generates are not tied to a monotonic counter, but instead indicate how many messages have been accumulated so far. We therefore call such a certificate an *accumulator* here.

This service does not require further storage, and provides the following interface:

- TEEstart(*certificate*): this function takes a certificate that some block *b* is the latest prepared block (see above), and generates an initial *accumulator*, indicating that only one block, namely *b*, was used so far to generate that accumulator.
- TEEaccum(accumulator, certificate): this function takes an accumulator certifying that some block b has the highest view v among k blocks signed by k different nodes denoted K here, as well as a certificate signed by j that some block b' is the latest prepared block, prepared in view v', and generates a new accumulator certifying that b has the highest view v among k+1 blocks if v ≥ v' and j ∉ K.
- TEEfinalize(accumulator). The accumulators considered so far have to keep track of the nodes that have signed the certificates used to generate those accumulators. Once a given threshold has been reached, TEEfinalize replaces the set of node ids  $\{i_i, \ldots, i_k\}$  stored in such an accumulator by their number k

This service is intended to be used by leaders as follows. (1) Before calling the service, collect C, a list of certificates

signed by different nodes, and select from C the certificate c with the highest view (here the view at which the block certified by that certificate was prepared). (2) Call TEEstart(c) to create an initial accumulator. (3) Iterate TEEaccum on the remaining certificates in C, expanding the accumulator with the ids of the nodes that signed those certificates. (4) Call TEEfinalize on that accumulator.

4.2.3 On the Use of CHECKER and ACCUMULATOR. For space limitations, we use in this paper the CHECKER and ACCUMULATOR combined, since their combination leads to the most efficient hybrid protocol. However, we point the reader to the extended version of this paper [43] for the individual hybrid protocols that are based solely on either the CHECKER (to increase resilience) or the ACCUMULATOR service (to decrease latency). Remark that when used in combination with the ACCUMULATOR service (§4.2.2), the CHECKER service does not require to store locked blocks (leading to simpler TEEprepare and TEEstore functions) because leaders are constrained to extend the highest latest prepared block out of a quorum of such messages received in new-view messages.

## 5 System Model

**Replicas and leader** We consider a static system consisting of N replicas out of which at most f can be faulty (i.e., Byzantine). Depending on the protocol, N will either be 3f+1 or 2f+1. For simplicity, we refer to a replica by using a unique id. We assume that each view has a unique leader, which is chosen deterministically and known to all nodes.

**Trusted components** Each replica executes trusted components that provide the CHECKER and ACCUMULATOR services, resulting in a *hybrid* fault model, where at each faulty node all components can be tampered with except the ones providing these trusted services.

**Communications** We assume that replicas communicate by exchanging messages over a fully connected communication network. Communications are reliable (i.e., messages are not lost). We adopt the partial synchrony model, where there is a known bound  $\Delta$  and an unknown Global Stabilization Time (GST), such that after GST, all communications arrive within time  $\Delta$  [44].

**Signatures** Replicas and trusted components rely on an asymmetric signature scheme. A digital signature  $\sigma$  is generated via the SIGN function, and verified using the VERIFY function. We assume that a digital signature contains the identity of the signing replica or component, which is obtained using  $\sigma$ . id.

**Blocks** A block b contains transactions submitted by clients. Our protocols work at the block level, and we therefore leave abstract the internal details of transactions, which are mostly application specific. We assume a cryptographic secure hash function H that is used to hash blocks. We write b for the hash value of a block. We write b > b when b is a direct extension of a block with hash value b. We also write b > b

for  $b_1 > \mathbf{H}(b_2)$ . The relation > can easily be checked if, e.g., blocks store the hash values of the blocks they extend. We write  $>^+$  for its transitive closure, and  $>^*$  for its reflexive and transitive closure. When  $b_2 >^* b_1$ , we say that  $b_2$  is a *descendant* of  $b_1$  and that  $b_1$  is an *ancestor* of  $b_2$ . We say that a block  $b_1$  *conflicts with* a different block  $b_2$  if  $\neg b_2 >^+ b_1$  and  $\neg b_1 >^+ b_2$ . We also assume a createleaf function that creates a new block extending a parent block (or simply its hash value) with client transactions. Let G stand for the genesis block.

#### 6 Damysus

This section presents Damysus, a 2-phase protocol<sup>5</sup> that tolerates  $\lfloor \frac{N-1}{2} \rfloor$  Byzantine replicas (f out of 2f+1 replicas). Damysus requires each node to be equipped with an instance of each of our trusted services described in §4 to achieve respectively two goals: (1) an instance of the CHECKER service for increased resilience against Byzantine nodes; and (2) an instance of the ACCUMULATOR service for reduced latency.

We next present an overview of Damysus and discuss how the CHECKER and ACCUMULATOR components are used.

#### 6.1 Overview

At the beginning of every view its leader awaits to receive f+1 new-view messages from other processes. A new-view message from process p contains a quorum certificate of the latest prepared block at p. A leader then selects from these new-view messages, the certificate c for the prepared block with the highest view (this view being the view at which the block was prepared), and submits it to its ACCUMULATOR component, along with the other f new-view messages. If c was indeed a certificate for the highest prepared blocks among the f+1 submitted certificates, and those f+1 certificates have been produced by distinct nodes, then ACCUMULATOR generates a certificate of its own (a signed message), called an accumulator here, guaranteeing that the above has been checked. A leader then uses this accumulator to build its proposal. A leader's proposal is first submitted to its local CHECKER component, which validates a single proposal per view, and then it is sent out to the other replicas in a prepare message. All other nodes only accept proposals validated by the current leader's CHECKER.

Upon receiving the leader's proposal b, every replica uses a modified SafeNode predicate to check whether it should accept b. This SafeNode checks that b extends the prepared block certified by the accumulator. If the leader's proposal is accepted, the replicas also use their checker components to verify the accumulator, and in turn sign the proposal. Those signatures are partially signed prepare votes, which the replicas send to the leader.

When the leader receives f+1 prepare votes for its proposal, it combines them into a certificate, which it broadcasts in the pre-commit phase. Upon receipt of a prepare certificate for b from the leader, the nodes use their checker components to store the view at which b is prepared, i.e., the current view, and for code simplicity b's hash value too. Storing only views would require trusted components to perform further computations to check the "correctness" of those blocks, which can be omitted by simply storing the hash values of those blocks. Prepared blocks are stored in Checker to ensure that nodes (even Byzantine ones) relay their prepared messages in new-view messages. Once a Checker has stored a prepared block, it emits a signature guaranteeing that this operation has been done. Such a signature is a partially signed pre-commit vote, which is sent to the leader

When the leader receives f+1 pre-commit votes, it combines them into a certificate and sends it in a decide message to all other replicas. Upon receiving a decide message, a replica executes the transactions, increments its view number, and starts the next view.

#### 6.2 Definitions

In what follows, we introduce some definitions that we use later to formally describe Damysus.

**Phases** Messages generated by trusted components include a tag  $ph \in \{nv_p, prep_p, pcom_p\}$  indicating the phase in which they were generated: Those are shorthands for new-view, prepare, and pre-commit respectively.

**Steps** A step (v, ph) is a pair of a view v and a phase ph. To progress through views and phases, nodes increment steps as follows:  $(v, nv_p)++=(v, prep_p), (v, prep_p)++=(v, pcom_p), and <math>(v, pcom_p)++=(v+1, nv_p)$ .

**Commitments** A commitment  $\phi$  (generated by CHECKER components) is of the form  $\langle h, v, h', v', ph, \vec{\sigma}^n \rangle$ , where h and h' are hash values of blocks, v and v' are view numbers, ph is a phase, and  $\vec{\sigma}^n = [\sigma_1, \ldots, \sigma_n]$  is a list of signatures on data (h, v, h', v', ph). We simply write  $\vec{\sigma}$  when the number of signatures in the list is irrelevant.

We refer to h, v as the "proposed (hashed) block/view" of the commitment, and h', v' as the "justification (hashed) block/view" of the commitment.

We sometimes refer to a commitment as an n-commitment if it contains n signatures. In the case of a 1-commitment, we write  $\langle h, v, h', v', ph, \sigma \rangle$  for  $\langle h, v, h', v', ph, [\sigma] \rangle$ . We define C-combine( $[\langle h, v, h', v', ph, \sigma_1 \rangle, \ldots, \langle h, v, h', v', ph, \sigma_n \rangle]$ ) to be  $\langle h, v, h', v', ph, [\sigma_1, \ldots, \sigma_n] \rangle$ . This is used to create quorum certificates out of partial votes. Given a list  $\vec{\phi}$  of the form  $[\langle h_1, v_1, h'_1, v'_1, ph_1, \sigma_1 \rangle, \ldots, \langle h_n, v_n, h'_n, v'_1ph_n, \sigma_n \rangle]$ , we define the following operation to check whether enough messages of a certain kind have been received: let C-match( $\vec{\phi}$ , k, h, v, ph) be true iff: (1) n = k; (2) all n signatures have been created by different nodes; and (3)  $\forall i \in \{1, \ldots, n\}, h = h_i \land v = v_i \land v$ 

<sup>&</sup>lt;sup>5</sup>As mentioned in §3, HotStuff is a 3-phase protocol, as it has 3 *core* phases. Similarly, Damysus is referred to as a 2-phase protocol as it has 2 core phases.

 $ph = ph_i$ . Because not all fields are always necessary in commitments, we use  $\bot$  to indicate that a field (more precisely a hash value or view field) is not filled out. The symbol  $\bot$  is considered syntactically different from all hash values and view numbers. Given a commitment  $\phi$  of the form  $\langle h, v, h', v', ph, \vec{\sigma}^n \rangle$ , let  $\phi$ . Here  $\phi$  be  $\phi$  derived by  $\phi$  derived be  $\phi$  derived by  $\phi$  derived be  $\phi$  derived by  $\phi$  derived b

**Accumulator** An accumulator acc (generated by the ACCUMULATOR service) is built out of CHECKER-generated commitments and has one of the following forms: (1)  $\langle v, v', h, \vec{i}, \sigma \rangle$ , where h is the hash value of a block prepared at view v', and  $\vec{i}$  is a list of node ids that have prepared blocks at most as high as h, including a node that has prepared h at view v'; (2)  $\langle v, v', h, n, \sigma \rangle$ , indicating that h is the hash value of the highest prepared block among n (a natural number) checked certificates used to generate the accumulator. Let  $\vec{i}_1 \cdot 0 = \vec{i}_2 = 0$  be the list  $\vec{i}_2$  appended to the list  $\vec{i}_1$ . Let  $acc_{hash}$  be h. Let the size of an accumulator be defined as follows:  $|\langle v, v', h, \vec{i}, \sigma \rangle| = |\vec{i}|$ , and  $|\langle v, v', h, n, \sigma \rangle| = n$ , i.e., the size of an accumulator acc is the number of nodes that have contributed the commitments that were used to generate acc.

**Message** Message exchanged by nodes are of the form  $\phi$  or  $\langle b, acc, \sigma \rangle$ .

#### 6.3 Instances of the Trusted Services

We now describe the instances of our CHECKER and ACCUMULATOR trusted services (presented in §4) used by Damysus.

CHECKER instance As mentioned above Damysus's instance of the CHECKER trusted service stores both the view and hash value of the latest prepared block. Also, for convenience, the monotonic counter is split into a view and a phase. More precisely, the CHECKER component maintains a state that comprises the following (where the public keys are those of the other checker components in the system):

prepv the view of the last prepared block
preph the hash value of the last prepared block
view the current view
phase the current phase
priv<sub>c</sub> the trusted component's private key
pubs public keys

The *certificates* produced by the CHECKER service are all 1-commitments, and the ones they act upon are accumulators for TEEprepare, and (f+1)-commitments for TEEstore.

TEEsign creates a 1-commitment using the prepared block stored in the trusted component. Replicas are required to use this function to generate new-view certificates so that they cannot lie about the last block they have prepared. It can also be used by late nodes to increase their view and phase number without going through all the steps. As no phase number is checked when calling TEEsign, note that crucially, this function generates a commitment  $\phi$  where the proposed hash value  $\phi$  . Here  $\phi$  is  $\bot$  so that  $\phi$  can only be used as a commitment for a nv\_p phase.

TEEprepare takes the pair of the hash value h of a block proposed by a leader and an accumulator (generated by the leader) corresponding to the justification of that block. If the accumulator was generated by the current leader, i.e., for the current, view then TEEprepare generates a 1-commitment, which stands for a partially signed prepare vote.

TEEstore takes a (f+1)-commitment, and checks whether it is for a block prepared in the current view by a quorum of nodes, in which case a 1-commitment is generated, which stands for a partially signed pre-commit vote.

**ACCUMULATOR instance** The ACCUMULATOR component maintains a private key, as well as public keys, which are shared with those of the CHECKER component.

The TEEstart function takes a 1-commitment  $\phi$ , and turns it into an accumulator acc if  $\phi$ 's signature can be verified, in particular registering in acc the id of the node that signed  $\phi$ . This initial commitment is meant to be the one for the prepared block with the highest view number among a collection of f+1 such 1-commitments received by the leader at the beginning of the prepare phase. The leader then iterates over the remaining f commitments, each time calling TEEaccum to check that those commitments are for lower view numbers and signed by different nodes, and updating acc accordingly, i.e., recording the ids of the f signers. Finally, TEEfinalize is called to turn acc of the form  $\langle v, v', h, [i_1, \ldots, i_{f+1}], \sigma \rangle$  into an acc' of the form  $\langle v, v', h, f+1, \sigma \rangle$ .

#### 6.4 The Damysus Algorithm

Fig. 2 presents Damysus's pseudocode. In the prepare phase, the leader accumulates f+1 new-view messages by calling accumList (see Fig. 2a, ln. 7), i.e., the leader selects the new-view message for the block prepared at the highest view among all f+1 received messages, and certifies that it is indeed the highest using its Accumulator. The leader then extends that highest prepared block with a new block b (Fig. 2a, ln. 8), and prepares b using TEEprepare (Fig. 2a, ln. 9) of the CHECKER. This guarantees that the algorithm advances to the next step, and generates as well a signature of the newly proposed block (its hash value), which stands for a partially signed prepare vote.

The leader then sends the new proposal b, along with acc, the accumulator it has generated and used to create b, and the signature of its prepared commitment, to all other nodes. Then, the other nodes check that b extends the block contained in acc (Fig. 2a, ln. 16), and also prepare the block proposed by the leader using their CHECKER (Fig. 2a, ln. 17).

In the next pre-commit phase, correct nodes call TEEstore to store b in their CHECKER component. Nodes are forced to store b during this phase to generate a partially signed precommit vote. This guarantees that if a block is executed, f+1 nodes (possibly Byzantine) have stored it in their CHECKER components, and will relay it in their new-view messages.

Thanks to the ACCUMULATOR, nodes do not need to lock blocks as done in HotStuff: no commit phase is needed and in

**Figure 2** Damysus (2f+1 replicas and 2 phases)

```
(a) Non-trusted code at replica i
                                                                                                     49: function accumList(\vec{\phi})
 1: view = 0 // current view (duplicates the one in the TEE)
                                                                                                               \phi_0 \coloneqq \text{commitment } \phi \in \vec{\phi} \text{ with highest } \phi_{\text{.Vjust}}
                                                                                                     50:
 2: pubs // public keys (duplicate the ones in the TEE)
                                                                                                     51:
                                                                                                               acc := TEEstart(\phi_0)
                                                                                                               for \phi \in \vec{\phi} \setminus \{\phi_0\} do acc := TEEaccum(acc, \phi)
                                                                                                     52:
 4: // prepare phase
                                                                                                     53:
                                                                                                               return TEEfinalize(acc)
 5: as a leader
          wait for \vec{\phi} s.t. C-match(\vec{\phi}, f+1, \perp, \textit{view}, \textit{nv}_p)
 6:
                                                                                                     (b) TEE code
           acc := accumList(\vec{\phi})
 7:
                                                                                                      6: (prepv, preph) = (0, H(G)) // latest prepared block
           b := createLeaf(acc._{hash}, client transactions)
 8:
                                                                                                      7: (view, phase) = (0, nv_p) // current step
 9:
           \phi_{prep} := TEEprepare(H(b), acc) // also sent to itself
                                                                                                      8: privc, pubs // private (confidential) and public keys
           send \langle b, \mathit{acc}, \phi_{\mathit{prep}\,\cdot\,\mathtt{sign}} \rangle to backups
10:
                                                                                                      9:
11:
                                                                                                    10: function createUniqueSign(h, h', v')
12: as a backup
                                                                                                               \phi := \langle h, \textit{view}, h', v', \textit{phase}, \sigma \rangle \text{ where } \sigma := \texttt{SIGN}(h, \textit{view}, h', v', \textit{phase})_{\textit{priv}_r}
          wait for \langle b, \langle view, v', h', f+1, \sigma \rangle, \sigma' \rangle from the leader
                                                                                                     11:
13:
                                                                                                     12:
                                                                                                                (view, phase)++ // increased to avoid equivocation
14:
           acc := \langle view, v', h', f+1, \sigma \rangle
                                                                                                     13:
15:
           \phi_{prep} := \langle \mathbf{H}(b), view, h', v', prep_p, \sigma' \rangle
           abort if \neg(\mathsf{VERIFY}(\phi_{prep})_{pubs} \land b > h')
                                                                                                     14:
16:
                                                                                                     15: function TEEsign()
17:
           send \phi' := \mathsf{TEEprepare}(\dot{\mathbf{H}}(b), acc) to leader
                                                                                                     16:
                                                                                                               return \phi := \text{createUniqueSign}(\bot, preph, prepv)
18:
                                                                                                     17:
19: // pre-commit phase
                                                                                                     18: function TEEprepare (h, acc) where acc is \langle v, v', h', f+1, \sigma \rangle
20: as a leader
          wait for \vec{\phi} s.t. C-match(\vec{\phi}, f+1, h, view, prep_p)
                                                                                                     19:
                                                                                                               if VERIFY(acc)_{pubs} \land view=v \land h \neq \perp then
21:
                                                                                                     20:
                                                                                                                    return \phi := \text{createUniqueSign}(h, h', v')
           send \phi := C-combine(\vec{\phi}) to all replicas
22:
                                                                                                     21:
23:
                                                                                                     22:
24: all replicas
                                                                                                     23: function TEEstore(\phi) where \phi is \langle h, v, h', v', ph, \vec{\sigma}^{f+1} \rangle
           wait for \langle h, view, h', v', prep_p, \vec{\sigma}^{f+1} \rangle from leader
25:
                                                                                                               if VERIFY(\phi)_{pubs} \land view = v \land ph = prep_p then
           \mathsf{send}\ \phi \coloneqq \mathsf{TEEstore}(\langle \mathit{h}, \mathit{view}, \mathit{h}', \mathit{v}', \mathsf{prep\_p}, \vec{\sigma}^{f+1} \rangle) \ \mathsf{to} \ \mathsf{leader}
                                                                                                     24:
26:
                                                                                                                    preph := \hat{h}; prepv := v
                                                                                                     25:
27:
                                                                                                     26:
                                                                                                                    return \phi' := \text{createUniqueSign}(h, \bot, \bot)
28: // decide phase
                                                                                                     27:
                                                                                                               end if
29: as a leader
                                                                                                     28:
          wait for \vec{\phi} s.t. C-match(\vec{\phi}, f+1, h, view, com_p)
30:
                                                                                                     29: function TEEstart(\phi) where \phi is \langle \bot, v, h', v', nv\_p, \sigma \rangle
31:
           send \phi := C-combine(\vec{\phi}) to all replicas
                                                                                                     30:
                                                                                                               if VERIFY(\phi)_{pubs} then
32:
                                                                                                     31:
                                                                                                                    \sigma' := SIGN(v, v', h', [\sigma_{id}])_{priv_c}
33: all replicas
                                                                                                     32:
                                                                                                                    return acc := \langle v, v', h', [\sigma_{id}], \sigma' \rangle
           wait for \langle h, view, \bot, \bot, pcom_p, \vec{\sigma}^{f+1} \rangle from leader
34:
                                                                                                               end if
                                                                                                     33:
           abort if \neg VERIFY(\langle h, view, \bot, \bot, pcom_p, \vec{\sigma}^{f+1} \rangle)_{pubs}
                                                                                                     34:
           execute b corresponding to h & reply to clients
36:
                                                                                                            function TEEaccum(acc, \phi) where acc is \langle v_1, v'_1, h_1, \vec{i}, \sigma \rangle
                                                                                                     35:
37:
                                                                                                                                                       and \phi is \langle \perp, v_2, h_2, v'_2, nv_p, \sigma_2 \rangle
38: // new-view phase
                                                                                                                     v_1 = v_2 \land v_1' \ge v_2' \land \sigma_{2 \cdot id} \notin \vec{i}
                                                                                                                                                                        then
39: all replicas
                                                                                                     36:
                                                                                                                     \triangle VERIFY(acc)_{pubs} \wedge VERIFY(\phi)_{pubs}
40:
           when executed or timeout
                                                                                                                    \sigma' := SIGN(v_1, v_1', h_1, \vec{i}@[\sigma_{2 \cdot id}])_{priv_c}
                                                                                                     37:
           // call TEEsign until the node can generate
41:
                                                                                                                    return acc' := \langle v_1, v'_1, h_1, \vec{i}@[\sigma_2 \cdot id], \sigma' \rangle
           // a new-view-phase commitment for the next view
                                                                                                     38:
42:
                                                                                                               end if
                                                                                                     39:
43:
           (v, ph) := (view, prep_p); view++
                                                                                                     40:
           while (v, ph) \neq (view, nv_p) do
44:
                                                                                                    41: function TEEfinalize(acc) where acc is \langle v, v', h, \vec{i}, \sigma \rangle
45:
                \phi := \mathsf{TEEsign}(); (v, ph) := (\phi . \mathsf{Vprep}, \phi . \mathsf{phase})
                                                                                                               if VERIFY(acc)<sub>pubs</sub> then
                                                                                                     42:
46:
           end while
                                                                                                     43:
                                                                                                                    return acc' := \langle v, v', h, |\vec{i}|, \sigma \rangle where \sigma := SIGN(v, v', h, |\vec{i}|)_{priv_c}
47:
           send \phi to view's leader
```

the next decide phase, the leader gathers f+1 pre-commit commitments, and sends a pre-commit (f+1)-commitment to all nodes, which use it to execute b. No locking is needed because the ACCUMULATOR service guarantees that leaders only propose blocks that extend the highest prepared block.

Nodes rely on timers, which they start at the beginning of each view, to move on to the next view when the current one does not succeed fast enough, for example, due to a faulty leader. The new-view phase, is then executed either

once the current view has succeeded, i.e., the decide phase has completed, or the timer started at the beginning of the view expired. In that phase, nodes increment their view, and submit their vote to the leader of this new view. As nodes store the current view number both outside and within their trusted component, during this phase nodes ensure that the view is incremented both outside (Fig. 2a, ln. 43) and within the trusted component (Fig. 2a, ll. 44-45).

#### 6.5 Proof of Correctness - Overview

We provide our security discussion here and leave the formal verification as future work. Existing effort to formally verify HotStuff by using model checking (such as TLA+/TLC [45]) or automated theorem proving (such as Ivy and TLAPS [46]) can potentially be adapted to formally verify Damysus.

The intuition behind Damysus's correctness stems from the following two points (see [43] for a detailed proof).

(1) The proof relies on demonstrating that a Byzantine leader cannot propose various valid proposals for a single view, or even alter what has been proposed over the course of the different phases within a single view. This is guaranteed by the CHECKER that only certifies one proposed value as valid per view (all messages are assigned a unique counter/step using createUniqueSign). All other nodes only accept valid messages certified by the CHECKER. Hence any vote in any phase of a given view is on the same proposal.

In addition, prepared blocks are also stored in CHECKER for both liveness and safety, otherwise leaders might only propose blocks based on f+1 new-view messages from late or Byzantine nodes. TEEsign in particular enforces that nodes, even Byzantine ones, send their latest prepared blocks.

(2) In basic HotStuff, every node locks a block b locally once it knows that it has been prepared by a quorum of nodes so that it will later accept another block b' only if it extends b or if b' extends a block that was prepared for a higher view than b's (possibly because b did not get executed, but the system still managed to make some progress on a conflicting block). Without locking, nodes would be allowed to accept any new block, even blocks that are in direct conflict (at the next view, but not extending) with the ones they have executed. Thanks to the ACCUMULATOR, locking is unnecessary because when receiving a proposal from the leader with a valid accumulator, nodes are then guaranteed, that this proposal must extend the highest prepared block, and therefore, for example, the block that they have last executed.

#### 7 Chained-Damysus

This section presents Chained-Damysus, which concurrently processes blocks to further improve performance.

#### 7.1 Algorithm

Chained-Damysus improves on Damysus by allowing nodes to pre-commit the predecessor block  $b_0$  of a block b when preparing b, while at the same time deciding the predecessor  $b_1$  of  $b_0$  (Damysus does not have a commit phase). Fig. 3 illustrates Chained-Damysus's communication pattern, while Fig. 5 provides its pseudocode. The leader  $R_0$  of view 1 extends the genesis block with a new block b, which is proposed to all nodes in this view 1. All nodes vote for b by sending their votes to the leader  $R_1$  of view 2. f+1 votes (prepare messages) for b form a new certificate for block b from view 1. The leader  $R_1$  of view 2 can then use this certificate

Figure 3 Communication pattern in Chained-Damysus.

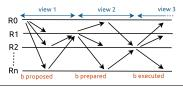
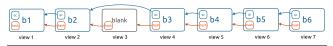


Figure 4 Example of a chain of blocks with a blank block.



when creating a new block b'. In that case,  $R_1$  does not need to call its trusted accumulator (the condition ln. 8 in Fig. 5a is then false) as it has a certificate from the previous view, and does not need to justify that choice of certificate. However, in case  $R_1$  does not receive f+1 votes for b, it needs to obtain the latest prepare certificate. To achieve this, nodes always send new-view messages along with their prepare messages (ll. 18, 19, 32, and 33 in Fig. 5a). Once  $R_1$  has collected f+1 new-view messages, it selects the latest prepare certificate, and calls its trusted accumulator to certify that the latest prepare certificate was indeed selected. Once again,  $R_1$  makes use of this certificate when creating a new block b'. In both cases,  $R_1$  sends its new block to the other nodes. This process is then reiterated in the subsequent views.

In this chained (or pipelined) version, while some other block b' is being proposed in view 2, b is being prepared, and while some other block is being proposed in view 3, b is executed and b' is being prepared. Chained-Damysus, like Damysus, requires one phase less than chained HotStuff and has a better resilience: it tolerates less that half of the system being corrupt (compared to one-third).

We now detail how we adapt some of the concepts introduced previously to handle a chained version.

**Blocks** As in chained HotStuff [9, §5], we now replace createLeaf by createChain, which generates blank blocks to fill gaps in the chain. Precisely, the leader of view v that builds a proposal extending a block proposed in view v' invokes createChain to create blank blocks for all views in [v'+1,v-1]. We assume that a block stores: (1) as before, a pointer to its parent block (a hash value), accessible using  $b \cdot parent$ ; (2) its justification accessible using  $b \cdot parent$ ; which is a certificate as defined below.

Fig. 4 depicts a chain with one blank block between  $b_2$  and  $b_3$ , where the top blue arrows capture  $b_{\text{.just}}$ , while the bottom orange arrows capture  $b_{\text{.parent}}$ .

In chained HotStuff, the oldest block in a chain of 4 consecutive blocks without blanks is executed. In the above example,  $b_3$  is executed in view 7, when  $b_6$  is proposed. As

 $<sup>^6\</sup>mathrm{In}$  the pseudo-code, nodes send two messages for simplicity, while in practice those two messages can be combined.

Chained-Damysus requires one phase less, only 3 consecutive blocks are necessary for a block to be executed. Therefore,  $b_3$  is executed in view 6, when  $b_5$  is proposed. This derives from the fact that 2 phases, namely prepare and pre-commit, are required in Damysus for a block to be executed in the decide phase (i.e., 3 consecutive phases).

Certificates Certificates (stored within blocks and accessible via  $b_{iust}$  are required to be of size f+1, and nodes reject blocks such that  $|b_{\text{just}}| \neq f+1$ . A certificate is either a quorum certificate or an accumulator. For simplicity, we write qc for both. A quorum certificate qc is of the form  $\langle v, h, \vec{\sigma} \rangle$ , where h is the hash value of a block prepared in view v, and  $\vec{\sigma}$  is a list of partial signatures on the prepared block at view v. If a certificate qc is of the form  $\langle view, h, \vec{\sigma}^n \rangle$ , then let  $qc._{\text{cview}} = qc._{\text{view}} = view$ ,  $qc._{\text{hash}} = h$ , and |qc| = n. If qc is an accumulator of the form  $\langle view, v, h, n, \sigma \rangle$ , then let  $qc._{\text{cview}} = view, qc._{\text{view}} = v, qc._{\text{hash}} = h, \text{ and } |qc| = n.$ Given a certificate qc, qc. View refers to the view at which the certificate was created, while  $qc._{ t cview}$  refers to the view at which qc. hash was certified. For example, an accumulator of the form  $\langle v+1, v, h, n, \sigma \rangle$  certifies in view v+1 that h was the hash value of the highest block elected in view v.

Nodes store a certificate  $qc_{prep}$ , which, when acting as leaders, they update once they obtain a quorum of votes at the end of the previous view, which act as new-view messages. The certificate  $qc_{prep}$  is initialized with  $\bot$ , which is a special certificate for view 0, that does not contain any signature.

**Steps** Our chained version has only two types of phases: prepare and view-change identified by the tag  $nv_p$  and  $prep_p$ , respectively. Consequently, the increment function is now defined by  $(v, prep_p)++=(v, nv_p)$  and  $(v, nv_p)++=(v+1, prep_p)$ . Steps are incremented in a way that guarantees that a commitment generated at a view v is tagged with v-1, regardless of the origin of the commitment, i.e., whether it came from prepare votes or from new-view messages. Due to this step reordering, nodes now start at view 1.

**Commitments** A commitment  $\phi$  is either a new-view commitment  $\langle \bot, view, h, v, nv\_p, \sigma \rangle$  used by nodes to relay their latest prepared block (its hash value), where view is the current view, and h is the hash value of the latest prepared block at view v; or it is a prepare commitment of the form  $\langle h, view, \bot, \bot, \mathsf{prep}\_\mathsf{p}, \vec{\sigma}^n \rangle$  used by nodes to vote on blocks in the prepare phase, where h is the hash value of the block currently being prepared in view view. In both cases, we write  $\phi_{\cdot \text{View}}$  for view. In the first case we write  $\phi_{\cdot \text{Hcomm}}$  for h and  $\phi_{\cdot \text{Vcomm}}$  for view. Note that  $\phi_{\cdot \text{Hcomm}}$  is the hash value of a block that received f+1 votes in view  $\phi_{\cdot \text{Vcomm}}$ , while  $\phi_{\cdot \text{view}}$  is the view in which this information is signed and sent.

#### 7.2 Proof of Correctness - Overview

We prove Chained-Damysus's safety and liveness in [43], and provide here a high-level view of the safety proof, i.e.,

that correct nodes do not execute conflicting blocks. A block is executed if it is the oldest in a chain of 3 consecutive blocks, i.e., if it is certified in 3 consecutive views. For safety, we prove that the executed oldest block  $b_2$  of any such chain  $C_2$  extends the executed oldest block  $b_1$  of any other such chain  $C_1$  (assuming  $b_2$ 's view is higher than  $b_1$ 's). If the two chains overlap, then they cannot be inconsistent because at most one block can be certified per view, as nodes can only vote once per view. If the two chains do not overlap, then  $b_2$ 's view is higher than the views of  $C_1$ 's blocks. We then derive that  $b_2$  is a descendant of the middle block  $b'_1$  of  $C_1$ , and therefore that  $b_2 >^* b'_1 > b_1$ . We differentiate two cases: (1) the leaders of the views between  $C_1$  and  $C_2$  created certificates out of the prepare messages they received, and therefore did not need to call their trusted accumulator, in which case  $b_2 >^* b_1'$ ; and (2) a leader L of a view between  $C_1$ and  $C_2$  extended a different certificate than the one created at the end of the previous view. In that case, because leaders (even Byzantine ones) have to justify that they have selected the latest prepare certificate using their trusted accumulators, and because nodes (even Byzantine ones) must relay their latest prepare certificates in new-view messages, we are again guaranteed that L will only be able to accumulate f+1votes for its proposal if it extends  $b'_1$ .

#### 8 Evaluation

Implemented protocols We evaluate the performance of Damysus (§6) and Chained-Damysus (§7) and compare them to those of basic and chained HotStuff. In order to better quantify the impact of the CHECKER and ACCUMULATOR trusted services on performance we also implement two non-chained additional versions of Damysus. One where nodes are only equipped with a CHECKER, but not an ACCUMULATOR, called Damysus-C, and one where nodes are only equipped with an ACCUMULATOR, but not a CHECKER, called Damysus-A. We recall from §4.2.3 that by using a single component, Damysus-C merely improves the resilience while Damysus-A only reduces the communication phases. We summarize in what follows the protocols we evaluate (C. stands for CHECKER and A. for ACCUMULATOR).

name	nodes	phases	trusted comp.
basic HotStuff	3f + 1	3	none
Damysus-C	2f + 1	3	C.
Damysus-A	3f + 1	2	A.
Damysus	2f + 1	2	C. & A.
chained HotStuff	3f + 1	3	none
Chained-Damysus	2f + 1	2	C. & A.

**Development environment** All 6 protocols are implemented in C++<sup>7</sup>, and whenever applicable use Intel SGX enclaves [17] to run trusted services. We use SGX because of its Linux SDK that provides a convenient development environment. Although our trusted services are generic enough

<sup>&</sup>lt;sup>7</sup>The code can be found at https://github.com/vrahli/damysus.

**Figure 5** Chained-Damysus (2f+1 replicas and 2 phases).

```
(a) Non-trusted code at replica i
                                                                                                           40: as a leader of next view view+1
                                                                                                          41:
                                                                                                                     wait for \phi s.t. C-match(\phi, f+1, h, view, prep_p)
 1: view = 1 // current view (duplicates the one in the TEE)
                                                                                                                     \langle \textit{h}, \textit{view}, \bot, \bot, \texttt{prep\_p}, \vec{\sigma}^{f+1} \rangle \coloneqq \texttt{C-combine}(\vec{\phi})
                                                                                                           42:
 2: pubs // public keys (duplicate the ones in the TEE)
                                                                                                                     qc_{prep} := \left\langle view, h, \vec{\sigma}^{f+1} \right\rangle; \, view++
 3: qc_{prep} := \perp // latest prepared certificate
                                                                                                          43:
                                                                                                          44:
 4: blocks // mapping from views to proposed blocks
                                                                                                          45: // new-view phase
                                                                                                           46: upon timeout// executed by all replicas
 6: // prepare phase
                                                                                                          47:
                                                                                                                     (v, ph) := (0, prep_p); view++
 7: as a leader
 8:
          if qc_{prep \cdot \text{CView}} \neq view-1 then
                                                                                                          48:
                                                                                                                     while (v, ph) \neq (view, nv_p) do
                                                                                                                         \phi \coloneqq \texttt{TEEsign}(); (\textit{v},\textit{ph}) \coloneqq (\phi_{\texttt{.view}},\phi_{\texttt{.phase}})
                                                                                                          49:
 9:
               // we don't have the latest certificate
                                                                                                                     end while
               wait for \phi s.t. C-match(\phi, f+1, \perp, view-1, nv_p)
10:
                                                                                                           51:
                                                                                                                     send \phi to view's leader
               qc_{prep} \coloneqq \operatorname{accumList}(\vec{\phi})
11:
                                                                                                           52:
12:
          end if
                                                                                                          53: function accumList(\vec{\phi})
13:
          b := createChain(qc_{prep}, client transactions)
                                                                                                                     \phi_0 := \text{message } \phi \in \vec{\phi} \text{ with highest } \phi_{\cdot \vee_{\mathsf{COMM}}}
                                                                                                          54:
          blocks[view] := b
14:
                                                                                                                     acc \coloneqq \mathsf{TEEstart}(\phi_0)
                                                                                                          55:
15:
          b_0 := blocks[b._{just.view}] if it is defined, else abort
                                                                                                                     for \phi \in \vec{\phi} \setminus \{\phi_0\} do acc := TEEaccum(acc, \phi)
                                                                                                           56:
16:
          abort if H(blocks[b.just.view]) \neq b.just.hash
                                                                                                          57:
                                                                                                                     return TEEfinalize(acc)
17:
          \phi_{prep} := \mathsf{TEEprepare}(b, b_0)
          send \langle b, \phi_{\textit{prep} \cdot \text{sign}} \rangle to backups
18:
19:
          send \phi_{nv} := TEEsign() to leader of view view+1
                                                                                                          (b) TEE code
20:
                                                                                                            1: (prepv, preph) = (0, H(G)) // latest prepared block
21: all replicas
                                                                                                            2: (view, phase) = (0, nv_p) // current step
          wait for \langle b, \sigma' \rangle from the leader
22:
                                                                                                            3: privc, pubs // private (confidential) and public keys
          abort if view \neq b. just.cview+1
23:
24:
          b_0 := blocks[b._{just.view}] if it is defined, else abort
                                                                                                            5: functions createUniqueSign(h, h', v'), TEEsign()
          abort if H(blocks[b.just.view]) \neq b.just.hash
25:
                                                                                                                     // Same as in Fig. 2b
                                                                                                            6:
          b_1 \coloneqq \mathit{blocks}[b_0 \cdot_{\mathtt{just} \cdot \mathtt{view}}] if it is defined, else abort
26:
                                                                                                           7:
          \mathbf{abort} \; \mathrm{if} \; \mathbf{H}(\mathit{blocks}[b_0._{\texttt{just.view}}]) \neq b_0._{\texttt{just.hash}}
27:
                                                                                                            8: function TEEprepare(b, b_0)
28:
          if ¬ leader of view then
                                                                                                            9:
                                                                                                                     qc \coloneqq b \cdot \mathsf{just}
               \phi_{prep} := \langle \mathbf{H}(b), view, \bot, \bot, prep_p, \sigma' \rangle
29:
                                                                                                                           \textit{VERIFY}(\mathit{qc})_{pubs} \land \mathit{view} = \mathit{qc}._{\texttt{cview}} + 1
30:
               abort if \neg(VERIFY(\phi_{prep})_{pubs} \land b >^+ b._{just.hash})
                                                                                                           10:
                                                                                                                           \wedge qc._{\mathsf{hash}} = \mathbf{H}(b_0)
               blocks[view] := b
31:
                                                                                                           11:
                                                                                                                         if b_{\text{parent}} = \mathbf{H}(b_0) then
               send \phi' := \mathsf{TEEprepare}(b, b_0) to leader of view \mathit{view}+1
32:
                                                                                                                              \textit{preph} := \textit{qc.}_{\texttt{hash}}; \textit{prepv} := \textit{qc.}_{\texttt{view}}
                                                                                                           12:
33:
               send \phi_{nv} := TEEsign() to leader of view view+1
                                                                                                           13:
34:
                                                                                                                         return \phi' := \text{createUniqueSign}(\mathbf{H}(b), \bot, \bot)
                                                                                                           14:
35:
          if b._{parent} = H(b_0) \wedge b_{0.parent} = H(b_1) then
                                                                                                           15:
36:
               execute b_1 (and previous blocks) & reply to clients
                                                                                                           16:
37:
                                                                                                           17: functions TEEstart(\phi), TEEaccum(acc, \phi), TEEfinalize(acc)
          if ¬ leader of view+1 then view++
38:
                                                                                                                     // Same as in Fig. 2b
39:
```

to be potentially implemented in any trusted execution environment, we acknowledge that SGX security vulnerabilities have been described in the literature [47]. Replicas use ECDSA signatures with prime256v1 elliptic curves (available in OpenSSL [48]), and are connected using Salticidae [49]. Note that basic and chained HotStuff do not rely on trusted components, while all the other protocols do and make use of SGX to implement them.

**Deployment settings** We deploy our protocols on AWS EC2 machines with one t2.micro instance per node. Each figure presents the average of 100 repetitions with 30 views each. We vary the fault threshold  $f \in \{1, 2, 4, 10, 20, 30, 40\}$  (i.e. up to 121 nodes) with blocks of 400 transactions, and use payloads of 0B and 256B. In addition to the payload, a transaction contains  $2 \times 4B$  for metadata (a client id, and a transaction id), as well as the hash value of the previous block of size 32B, thereby adding 40B to each transaction in addition to its

payload. For example, the experiments with payloads of 0B involve blocks of size  $400 \times 40B$ =15.6KB. Payloads of 0B are used to evaluate the protocols' overhead, while payloads of 256B have been selected to observe the trend when increasing the size of blocks. With 256B payloads, blocks are then of size  $400 \times (256 + 40)B$ =115.6KB, which as shown below allows observing a significant latency increase: about one order of magnitude for our world-wide deployment.

Regional deployment Fig. 6a and 6b show experiment with nodes deployed across 4 regions in Europe (Ireland, London, Paris, and Frankfurt), comparing the throughput and latency (measured by the replicas) of the 6 protocols listed above. For the experiments reported in Fig. 6a, payloads are of size 256B. As we see there, compared to basic HotStuff, Damysus-C has an average throughput increase of 59.7%, Damysus-A of 19.3%, and Damysus of 87.5%. Moreover, Damysus-C has an average latency decrease of 35.9%,

Figure 6 Throughput (top Figs., in Kops/s with log scale) and latency (bottom Figs., ms) EU regions, varying the payloads.

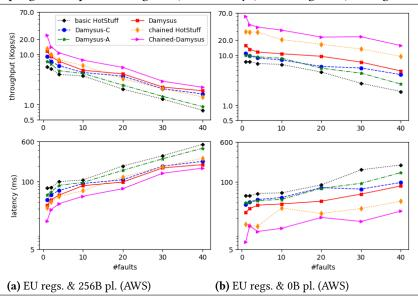
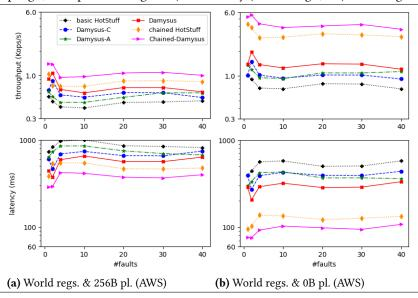


Figure 7 Throughput (top Figs., in Kops/s with log scale) and latency (bottom Figs., ms) World regions, varying the payloads.



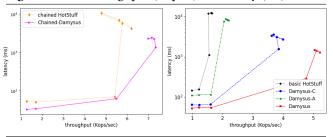
Damysus-A of 16.6%, and Damysus of 45%. In addition, compared to chained HotStuff, Chained-Damysus has a throughput increase of 50.5% and latency decrease of 32.1%. For the experiments reported in Fig. 6b, payloads are of size 0B. As we see there, compared to basic HotStuff, Damysus-C has an average throughput increase of 54.6%, Damysus-A of 36.7%, and Damysus of 107.1%. Moreover, Damysus-C has an average latency decrease of 31.8%, Damysus-A of 27.4%, and Damysus of 50.6%. In addition, compared to chained HotStuff, Chained-Damysus has a throughput increase of 57.4% and latency decrease of 33.1%. We observe from those experiments that each of the trusted components has a substantial effect on increasing the throughput and decreasing the latency.

**Figure 8** Comparison for N = 61 of the throughput/latency improvement over HotStuff and chained HotStuff

	Damysus-C	Damysus-A	Damysus	Chained-Damysus
Fig. 6a	1.9%/0.8%	28.0%/-37.8%	9.9%/8.1%	-11.0%/-18.4%
Fig. 6b	20.6%/17.0%	-4.7%/-7.3%	58.0%/33.7%	40.9%/29.8%
Fig. 7a	31.6%/23.4%	31.3%/18.7%	52.3%/34.3%	27.4%/21.5%
Fig. 7b	27.7%/21.7%	35.6%/26.3%	73.8%/42.4%	29.7%/22.9%

**Cross continent deployment** Fig. 7a and 7b show experiments with nodes deployed across 11 regions across the world (4 in the US in North Virginia, Ohio, North California,

Figure 9 Max. throughput (Kops/s) vs. latency (ms).



and Oregon; 4 in Europe in Ireland, London, Paris, and Frankfurt; 2 in Asia in Singapore, and Sydney; and 1 in Canada Central), comparing the 6 protocols' throughput and latency (measured by the replicas). For the experiments reported in Fig. 7a, payloads of size 256B. We observe that compared to basic HotStuff Damysus-C has an average throughput increase of 35.1%, Damysus-A of 18.4%, and Damysus of 61.6%. Note that Damysus performs better than a simple combination of CHECKER (as in Damysus-C) and ACCUMULATOR (as in Damysus-A), as it eliminates the need of CHECKER storing locked blocks, as explained in §4. Moreover, Damysus-C has an average latency decrease of 24.2%, Damysus-A of 14.0%, and Damysus of 36.6%. In addition, compared to chained Hot-Stuff, Chained-Damysus has a throughput increase of 35.2% and latency decrease of 24.8%. For the experiments reported in Fig. 7b, payloads are of size 0B. As we see there, compared to basic HotStuff, Damysus-C has an average throughput increase of 33.1%, Damysus-A of 38.2%, and Damysus of 78.6%. Moreover, Damysus-C has an average latency decrease of 23.3%, Damysus-A of 27.0%, and Damysus of 43.0%. In addition, compared to chained HotStuff, Chained-Damysus has a throughput increase of 32.2% and latency decrease of 23.7%.

In all cases, the hybrid protocols have a higher throughput and lower latency than the corresponding non-hybrid protocols. The most efficient protocol is always Damysus, which combines the advantages of Damysus-C and Damysus-A. The same conclusions apply to the chained versions.

Comparison with a given N In addition to comparing the protocols for a given number of faults f, we also compare them depending on the number of nodes N. The only comparable values are  $f_1=20$  for the non-hybrid protocols and  $f_2=30$  for the hybrid protocols, in which case  $3f_1+1=61=2f_2+1$ . As one can observe in the above experiments, for a system of size N=61, Damysus and Chained-Damysus tolerate more faults than basic and chained HotStuff ( $\lfloor \frac{N-1}{2} \rfloor = 30$  compared to  $\lfloor \frac{N-1}{3} \rfloor = 20$ ), and also perform better overall. For example, for N=61, Chained-Damysus and chained HotStuff have comparable throughput and latency in Fig. 6a, while Chained-Damysus has a 23Kops/sec throughput and a 17ms latency compared to chained HotStuff's 16Kops/sec throughput and 24ms latency in Fig. 6b. Fig. 8 summarizes the improvement of the throughput (left value) and latency

(right value) of Damysus-C, Damysus-A, and Damysus over HotStuff, and of Chained-Damysus over chained HotStuff.

Throughput vs. latency Fig. 9 evaluates all protocols while increasing the throughput until system saturation. For this experiment, we configure the protocols using f = 1, blocks of 400 transactions, 0B payloads, and 4 regions in Europe. We increase the rate at which clients submit transactions, until we saturate the systems. The throughput and latency are here measured by the clients. In the left figure, we evaluate the chained protocols using 10 clients, which send a total of 250K transactions each at the following rates (going left to right in the figure): 700, 500, 100, 50, 10, 5, and  $0\mu$ s. In the right figure, we evaluate the basic protocols using 6 clients, which send a total of 50K transactions each at the following rates (going left to right in the figure): 900, 700, 500, 100, 50, 10, 5, and 0µs. Note that to the right of the figures the lines move left to right because of small variations resulting from the unstable nature of such systems.

We observe that Chained-Damysus has a lower latency than HotStuff, and a higher maximum throughput. Also, all basic hybrid versions have a lower latency and higher maximum throughput than HotStuff. Damysus performs better than Damysus-C, which performs better than Damysus-A.

#### 9 Conclusion

This paper explored the design space of hybrid solutions that leverage arguably minimalist trusted components to improve the performance and resilience of HotStuff-like protocols. We showcased that the simplest known trusted components in hybrid solutions for traditional BFT protocols are not sufficient to deliver the same guarantees for streamlined BFT protocols. To this end, we introduced two simple trusted components whose services are locally required by every node in the system. Using these trusted components, which we called CHECKER and ACCUMULATOR, we introduced Damysus a hybrid variant of basic HotStuff. Damysus simultaneously improved resilience, reduced communication complexity and latency, and over-performed HotStuff in terms of throughput. Damysus preserves HotStuff's overall behavior to retain linear view change and optimistic responsiveness. We extended Damysus to Chained-Damysus to support chained operations.

# Acknowledgement

Jiangshan Yu was partially supported by the Australian Research Council (ARC) under project DE210100019.

#### References

- L. Lamport, R. E. Shostak, and M. C. Pease. 1982. The byzantine generals problem. ACM Trans. Program. Lang. Syst., 4, 3, 382–401.
- [2] C. Cachin and M. Vukolic. 2017. Blockchain consensus protocols in the wild (keynote talk). In DISC (LIPIcs). Volume 91. Schloss Dagstuhl Leibniz-Zentrum fur Informatik.

- [3] C. Natoli, J. Yu, V. Gramoli, and P. J. E. Verissimo. 2019. Deconstructing blockchains: A comprehensive survey on consensus, membership and structure. *CoRR*, abs/1908.08316. arXiv: 1908.08316.
- [4] M. Castro and B. Liskov. 1999. Practical byzantine fault tolerance. In OSDI. USENIX Association.
- [5] E. Shi. 2019. Streamlined blockchains: a simple and elegant approach (a tutorial and survey). In ASIACRYPT (LNCS). Volume 11921. Springer.
- [6] T.-H. H. Chan, R. Pass, and E. Shi. 2018. Pili: an extremely simple synchronous blockchain. *IACR Cryptol. ePrint Arch.*, 980.
- [7] T.-H. H. Chan, R. Pass, and E. Shi. 2018. Pala: A simple partially synchronous blockchain. *IACR Cryptol. ePrint Arch.*, 981.
- [8] E. Buchman, J. Kwon, and Z. Milosevic. 2018. The latest gossip on BFT consensus. CoRR, abs/1807.04938. arXiv: 1807.
- [9] M. Yin, D. Malkhi, M. K. Reiter, G. Golan-Gueta, and I. Abraham. 2019. Hotstuff: BFT consensus with linearity and responsiveness. In *PODC*. ACM.
- [10] B. Y. Chan and E. Shi. 2020. Streamlet: textbook streamlined blockchains. In AFT. ACM.
- [11] T. D. Chandra and S. Toueg. 1996. Unreliable failure detectors for reliable distributed systems. *J. ACM*, 43, 2, 225–267.
- [12] Y. Mao, F. P. Junqueira, and K. Marzullo. 2008. Mencius: building efficient replicated state machine for wans. In OSDI. USENIX Association.
- [13] G. S. Veronese, M. Correia, A. N. Bessani, and L. C. Lung. 2009. Spin one's wheels? byzantine fault tolerance with a spinning primary. In SRDS. IEEE Computer Society.
- [14] A. Clement, E. L. Wong, L. Alvisi, M. Dahlin, and M. Marchetti. 2009. Making byzantine fault tolerant systems tolerate byzantine faults. In NSDI. USENIX Association.
- [15] G. S. Veronese. 2010. Intrusion Tolerance in Large Scale Networks. PhD thesis. Universidade de Lisboa.
- [16] M. Correia, N. F. Neves, and P. Veríssimo. 2004. How to tolerate half less one byzantine nodes in practical distributed systems. In *SRDS*. IEEE Computer Society.
- [17] [n. d.] SGX. https://software.intel.com/en-us/sgx.
- [18] G. S. Veronese, M. Correia, A. N. Bessani, L. C. Lung, and P. Veríssimo. 2013. Efficient byzantine fault-tolerance. *IEEE Trans. Computers*, 62, 1, 16–30.
- [19] R. Kapitza, J. Behl, C. Cachin, T. Distler, S. Kuhnle, S. V. Mohammadi, W. Schröder-Preikschat, and K. Stengel. 2012. Cheapbft: resource-efficient byzantine fault tolerance. In *EuroSys.* ACM.
- [20] J. Behl, T. Distler, and R. Kapitza. 2017. Hybrids on steroids: SGX-based high performance BFT. In EuroSys. ACM.
- [21] J. Liu, W. Li, G. O. Karame, and N. Asokan. 2019. Scalable byzantine consensus via hardware-assisted secret sharing. *IEEE Trans. Computers*, 68, 1, 139–151.
- [22] S. Yandamuri, I. Abraham, K. Nayak, and M. K. Reiter. 2021. Brief announcement: communication-efficient BFT using small trusted hardware to tolerate minority corruption. In DISC (LIPIcs). Volume 209. Schloss Dagstuhl - Leibniz-Zentrum fur Informatik.

- [23] R. Rodrigues, B. Liskov, K. Chen, M. Liskov, and D. A. Schultz. 2012. Automatic reconfiguration for large-scale reliable storage systems. *IEEE Trans. Dependable Sec. Comput.*, 9, 2, 145– 158.
- [24] D. S. Silva, R. Graczyk, J. Decouchant, M. Völp, and P. Esteves-Verissimo. 2021. Threat adaptive byzantine fault tolerant state-machine replication. In SRDS. IEEE.
- [25] P. Kuznetsov and A. Tonkikh. 2022. Asynchronous reconfiguration with byzantine failures. *Distributed Computing*, 1–26.
- [26] M. Castro. 2001. Practical Byzantine Fault Tolerance. Ph.D. MIT, (January 2001). Also as Technical Report MIT-LCS-TR-817
- [27] B.-G. Chun, P. Maniatis, S. Shenker, and J. Kubiatowicz. 2007. Attested append-only memory: making adversaries stick to their word. In SOSP. ACM.
- [28] D. Levin, J. R. Douceur, J. R. Lorch, and T. Moscibroda. 2009. TrInc: small trusted hardware for large distributed systems. In NSDI. USENIX Association.
- [29] J. Zhang, J. Gao, K. Wang, Z. Wu, Y. Lan, Z. Guan, and Z. Chen. 2021. TBFT: understandable and efficient byzantine fault tolerance using trusted execution environment. *CoRR*, abs/2102.01970. arXiv: 2102.01970.
- [30] M. Correia, N. F. Neves, L. C. Lung, and P. Veríssimo. 2005. Low complexity byzantine-resilient consensus. *Distributed Computing*, 17, 3, 237–249.
- [31] T. Crain, V. Gramoli, M. Larrea, and M. Raynal. 2018. Dbft: efficient leaderless byzantine consensus and its application to blockchains. In NCA. IEEE.
- [32] B. Arun. 2019. Revamping Byzantine Fault Tolerant State Machine Replicationwith Decentralization, Trusted Execution, and Practical Transformations. PhD thesis. Blacksburg, Virginia.
- [33] T. Crain, C. Natoli, and V. Gramoli. 2021. Red belly: a secure, fair and scalable open blockchain. In S&P. IEEE.
- [34] A. Haeberlen, P. Kouznetsov, and P. Druschel. 2007. Peerreview: practical accountability for distributed systems. ACM SIGOPS operating systems review, 41, 6, 175–188.
- [35] S. B. Mokhtar, J. Decouchant, and V. Quéma. 2014. Acting: accurate freerider tracking in gossip. In SRDS. IEEE.
- [36] A. Diarra, S. B. Mokhtar, P.-L. Aublin, and V. Quéma. 2014. Fullreview: practical accountability in presence of selfish nodes. In SRDS. IEEE.
- [37] T. Distler, C. Cachin, and R. Kapitza. 2016. Resource-efficient Byzantine fault tolerance. *IEEE Trans. Computers*, 65, 9, 2807–2819.
- [38] S. Bano, M. Baudet, A. Ching, A. Chursin, G. Danezis, F. Garillot, Z. Li, D. Malkhi, O. Naor, D. Perelman, and A. Sonnino. State machine replication in the libra blockchain. (2019).
- [39] M. M. Jalalzai, J. Niu, and C. Feng. 2020. Fast-HotStuff: A fast and resilient HotStuff protocol. *CoRR*, abs/2010.11454. arXiv: 2010.11454.
- [40] M. F. Madsen, M. Gaub, M. E. Kirkbro, and S. Debois. 2019. Transforming byzantine faults using a trusted execution environment. In EDCC. IEEE.
- [41] A. Clement, F. Junqueira, A. Kate, and R. Rodrigues. 2012. On the (limited) power of non-equivocation. In PODC. ACM.
- [42] A. N. Bessani, J. Sousa, and E. A. P. Alchieri. 2014. State machine replication for the masses with BFT-SMART. In DSN. IEEE.

- [43] J. Decouchant, D. Kozhaya, V. Rahli, and J. Yu. [n. d.] Damysus: Streamlined BFT Consensus Using Trusted Components (Technical Report). Technical report. https://github.com/vrahli/damysus/blob/main/doc/damysus-extended.pdf.
- [44] C. Dwork, N. A. Lynch, and L. J. Stockmeyer. 1988. Consensus in the presence of partial synchrony. *J. ACM*, 35, 2, 288–323.
- [45] V. Kukharenko, K. Ziborov, R. Sadykov, and R. Rezin. 2021. Verification of hotstuff bft consensus protocol with TLA+/TLC in an industrial setting. *International Scientific Conference on New Industrialization and Digitalization (NID 2020)*, 93.
- [46] L. Jehl. 2021. Formal verification of hotstuff. In FORTE (LNCS). Volume 12719. Springer.
- [47] K. Murdock, D. F. Oswald, F. D. Garcia, J. V. Bulck, D. Gruss, and F. Piessens. 2020. Plundervolt: software-based fault injection attacks against intel SGX. In *SP*. IEEE.
- [48] [n. d.] Openssl. Retrieved 02/25/2020 from https://www. openssl.org/.
- [49] [n. d.] Salticidae. Retrieved 03/31/2021 from https://github. com/Determinant/salticidae.